# FERRO MANUFACTURED IN YORKSHIRE

SPECIFICATION GUIDE





# ferro industrial range

Utilising the raw aesthetic detail of the materials, Ferro emphasises natural textures and the beauty of the manufacturing process to create visually striking furniture.

According to Engineering Manager Chris Raby: "Ferro is a homage to our manufacturing heritage", showcasing over 40 years of designing and manufacturing high quality, highly finished office furniture. "Ferro is about expressing the materials and construction methods," Chris explains. "By leaving the materials raw, with exposed welding and a clear lacquered finish, we have given Ferro an organic, natural feel".

Featuring a premium high-pressure laminate finish option, Ferro worktops have a natural, textured feel that runs throughout the collection. With clear lacquer finishes emphasising raw construction, every Ferro product is unique, exhibiting both the natural texture of the materials, and expert craftsmanship put into creating each piece. Ferro is a truly unique range from Flexiform.

### desks

Ferro desks consist of single, side-to-side, back-to-back desk. Sliding tops allow for access to the comprehensive cable management system. If a screen is desired with this range please see our Fyn specification guides.

### storage

Our Ferro storage range has an extensive selection of personal storage, side filers, hinged doors and lockers. All storage doors are finished in our standard clear lacquer. By the nature of this product, each door and panel are unique. A full range of storage components are available.

### bench tables

Our benches are suitable for breakout areas and flexible working and are available in dining height and poseur height and have a 50mm high pressure laminate top.

meeting tables
Our meeting tables and boardroom tables are available from 4000mm x 1200mm wide with rectangular, circular or barrel shaped tops. These can also be complemented with our matching coffee table with rectangular loop legs to create a distinctive look to an office space.

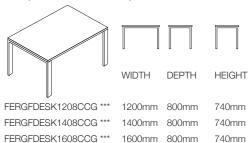




### /single & side-to-side desks

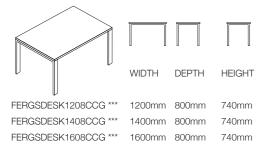
### Rectangular Starter Bench. (Fixed Top)

Goalpost frame. Fixed top.



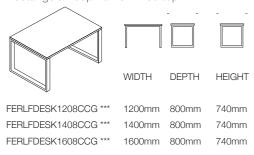
### Rectangular Starter Bench. (Sliding Top)

Goalpost frame. Sliding top.



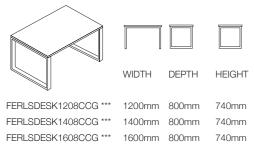
### Rectangular Starter Bench. (Fixed Top)

Rectangular loop frame. Fixed top.



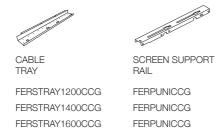
### Rectangular Starter Bench. (Sliding Top)

Rectangular loop frame. Sliding top.



#### Accessories.

You may want to order these items.



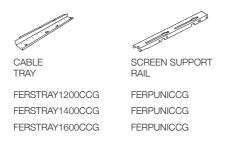
#### Accessories.

You may want to order these items.



#### Accessories.

You may want to order these items.



### Accessories.

You may want to order these items.

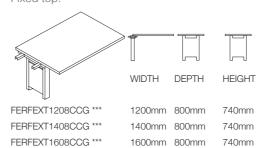


### /side-to-side desk extensions

Please note modesty panels are available, but are not included Select the appropriate size 'middle' modesty panel or 'side' modesty for end of run.

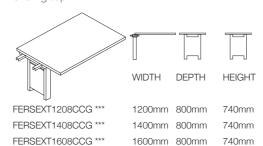
### Rectangular Side to Side Extension Bench. (Fixed Top)

Fixed top.



### Rectangular Side to Side Extension Bench. (Sliding Top)

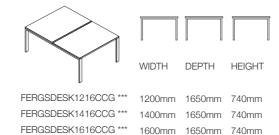
Sliding top.



# /back-to-back desks

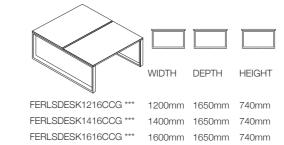
### Rectangular Back to Back Starter Bench. (Sliding Top)

Goalpost frame. Sliding top. 800mm desks.



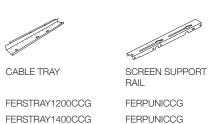
### Rectangular Back to Back Starter Bench. (Sliding Top)

Rectangular loop frame. Sliding top. 800mm desks.



#### Accessories.

You may want to order these items.



#### Accessories.

FERSTRAY1600CCG

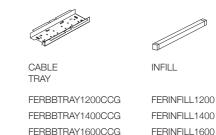
You may want to order these items.



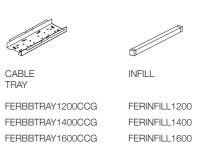
INFILL

**FERPUNICCG** 

You may want to order these items.



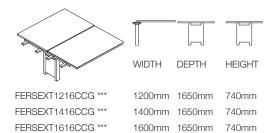
You may want to order these items



### /back-to-back desk extension

### Rectangular Back to Back Extension Bench. (Sliding Top)

Sliding top. 600mm and 800mm desks (x2 back to back).



#### Accessorie

You may want to order these items.

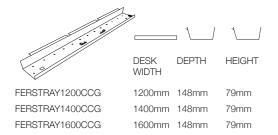


.E	INF

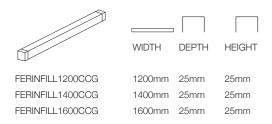
FERBBTRAY1200CCG	FERINFILL1200CCG
FERBBTRAY1400CCG	FERINFILL1400CCG
FERBBTRAY1600CCG	FERINFILL1600CCG

### /desk parts

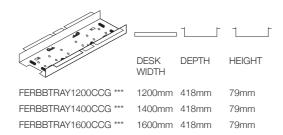
Cable Management Trays for Single and Side-to-Side Desks.



### Screen Infills for Back-to-Back Sliding Top Desks with No Screen.



### Cable Management Trays Suitable for Back-to-Back Benches.



### Screen Support Rail

Specifying when using a Fyn desk mounted screen.

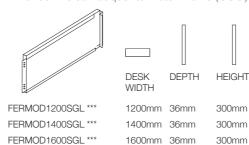


### /modesty panels

For single desks specify 'single' modesty panel. For side to side benches, desk 1 at the start of the row requires a side modesty panel, the end of the row requires a side modesty panel. All desks in between require a middle modesty panel.

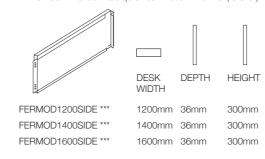
### Single Modesty Panel for Single Desks.

Finished in clear lacquer to match frame (CCG).



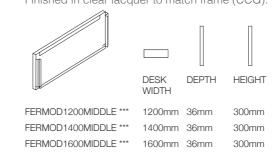
### Side Modesty Panel for Side-to-Side Benches.

Finished in clear lacquer to match frame (CCG)



### Middle Modesty Panel for Side-to-Side Benches.

Finished in clear lacquer to match frame (CCG)

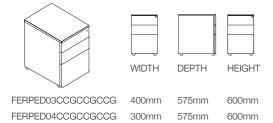




# /personal storage

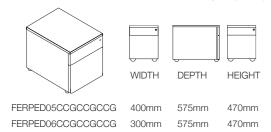
### 600mm High Mobile Pedestals.

Doors and carcass finishes in clear lacquer (CCG).



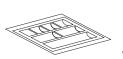
### 470mm High Mobile Pedestals.

Doors and carcass finishes in clear lacguer (CCG).



# /pedestal accessories

### Pen Trays.







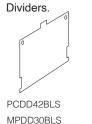








400mm 357mm 300mm 357mm





400mm

300mm











10mm



255mm

#### Accessories.

You may want to order these items.





DIVIDERS. PEN TRAYS.

PCPT42	PCDD42BLS
MPDD30BLS	MPCPT30BL

#### Accessories.

You may want to order these items.







TRAYS. PCPT42 PCDD42BLS MPCPT30BLS MPDD30BLS

# /storage

### 740mm High Hinged Door Storage.

Soft close hinges. No top supplied. Doors and carcass finishes in clear lacquer (CCG).





FERCP01CCGCCG000
FERCP02CCGCCG000
FERCP03CCGCCG000

800mm 475mm 1000mm

475mm 740mm 475mm

HEIGHT

740mm

HEIGHT

1017mm

1017mm

740mm

740mm

740mm

### 1017mm High Hinged Door Storage.

Soft close hinges. No top supplied. Doors and carcass finishes in clear lacquer (CCG).









### 740mm High Side Filer Storage.

2x 12" (305mm) drawers. No top supplied. Doors and carcass finishes in clear lacquer (CCG).







FERDRW01CCGCCG000	800mm	475mm
FERDRW02CCGCCG000	825mm	475mm
FERDRW03CCGCCG000	1000mm	475mm

### 1017mm High Side Filer Storage.

3x 12" (305mm) drawers. No top supplied. Doors and carcass finishes in clear lacquer (CCG).









#### Accessories.

You may want to order these items.









SLOTTED FILING





SLOTTED FILING SHELF DIVIDER

FERDIVCCG05 FERDIVCCG05 FERDIVCCG05

#### Accessories.

You may want to order these items.







SLOTTED FILING

FERFXS0800CCG01 FERFXS1000CCG01



SLOTTED FILING

SHELF DIVIDER

FERDIVCCG05 FERDIVCCG05

### Accessories.

You may want to order these items.



COUNTERBALANCE WEIGHT





FRONT-TO-BACK FILING RAILS

FSLATFFS08FBBLS01 FSLATFFS0825FBBLS01 FSTORBAL10 FSLATFFS10FBBLS03



SIDE-TO-SIDE FILING RAILS

FSLATFFS08SSBLS01 FSLATFFS0825SSBLS01 FSLATFFS10SSBLS03

### Accessories.

You may want to order these items.









FSLATFFS08FBBLS01

FSLATFFS10FBBLS03

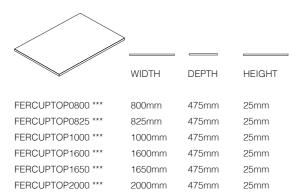
SIDE-TO-SIDE FILING RAILS

FSLATFFS08SSBLS01 FSLATFFS10SSBLS03



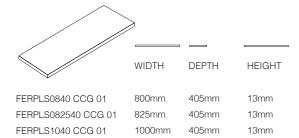
#### Tons

Tops to fit single storage or flyover tops to fit multiples.



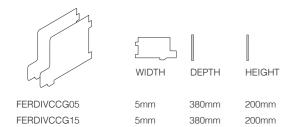
#### Plain Shelf.

Filing width 748mm (800mm wide shelf) and 948mm (1000mm wide shelf)

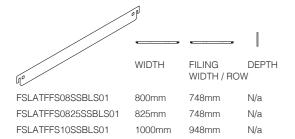


### Shelf Dividers. (QTY: 05/15)

For use with slotted shelves.

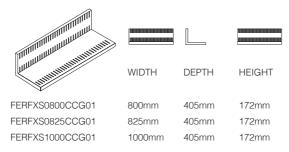


### Side-to-Side Filing Rails for Drawers.



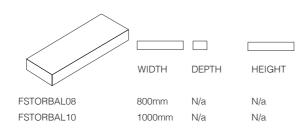
### Slotted Filing Shelf.

Filing width 748mm (800mm wide shelf) or 948mm (1000mm wide shelf)

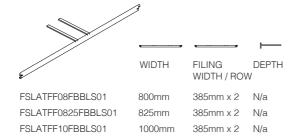


### Counterbalance Weights.

Specify for all drawer units.



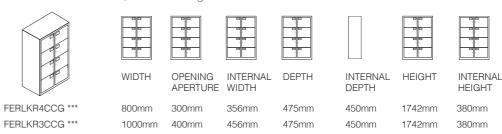
### Front-to-Back Filing Rails for Drawers.



# /storage lockers

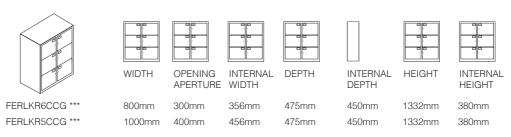
### 1742mm High Locker Storage.

8 individual lockers. Opening aperture width with the clearance between hinge knuckle and door stop. Each comes with labels, soft close hinges and cam lock as standard.



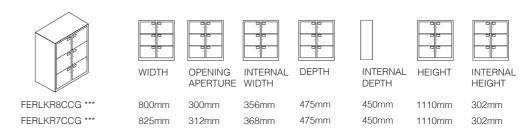
### 1332mm High Locker Storage.

6 individual lockers. Opening aperture width with the clearance between hinge knuckle and door stop. Each comes with labels, soft close hinges and cam lock as standard.



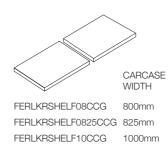
#### 1110mm High Locker Storage.

6 individual lockers. Opening aperture width with the clearance between hinge knuckle and door stop. Each comes with labels, soft close hinges and cam lock as standard.



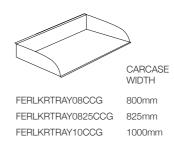
### Adjustable Shelves.

2 pack.



### Removable Tray.

Brackets included.



17

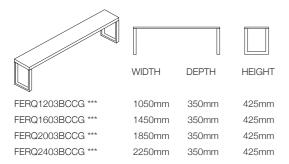


### /bench

### Dining Bench.

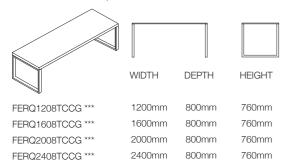
50mm Laminate top.

Benches are 150mm shorter in width to fit under the matching table.



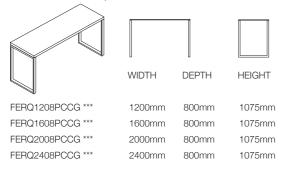
### Dining Table.

50mm Laminate top.



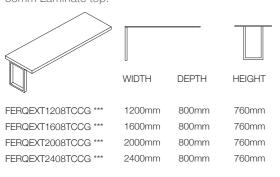
### Poseur Table.

50mm Laminate top.



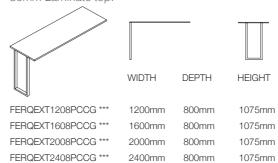
### Dining Table Extension.

50mm Laminate top.



### Poseur Table Extension.

50mm Laminate top.

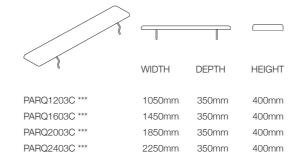


# /bench seat pad

Complete with velcro straps to securely fasten to bench seating.

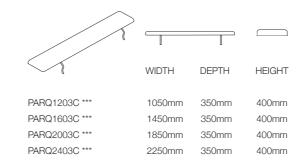
### Vinyl Cushion Seat Pad.

Select from Chieftain 'Just Colour' range.



### Fabric Cushion Seat Pad.

Select from Camira Phoenix, Camira Advantage.

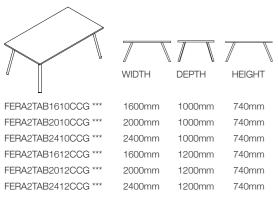




# /meeting tables

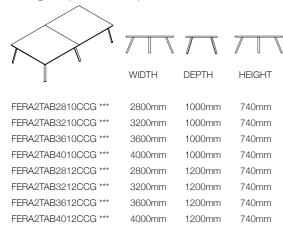
### Rectangular Meeting Tables (4 legs)

A2 legs.



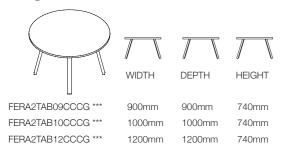
### Rectangular Meeting Tables (6 legs)

A2 legs. Tops come in 2 pieces.



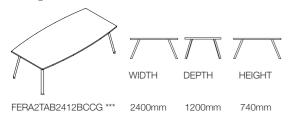
### Circular Meeting Tables (4 legs)

A2 legs.



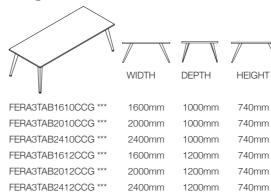
### Barrel Meeting Tables (4 legs)

A2 legs.



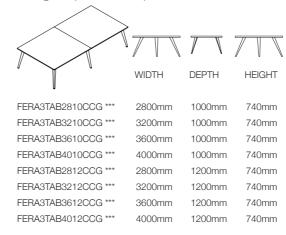
### Rectangular Meeting Tables (4 legs)

A3 legs.



### Rectangular Meeting Tables (6 legs)

A3 legs. Tops come in 2 pieces.



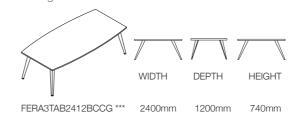
### Circular Meeting Tables (4 legs)

A3 legs.



### Barrel Meeting Tables (4 legs)

A3 legs.



25

To calculate correct cable management basket or tray for tables, use the size of MFC top and deduct 400mm off the width size. This will ensure the tray/basket sits inside the frame. If the MFC top comes in 2 parts, half the width to get the individual top size, then deduct 400mm.

### Square Cable Tower with Removable Door.

Screws directly in to underside of table tops. Adjustable feet.





FERTOWERCCG

240mm

Cable Tray.

Wood screws included.





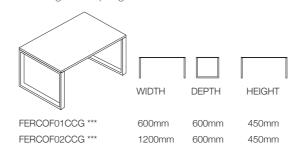
LENGTH

FERTRAY600CCG 600mm FERTRAY800CCG 800mm FERTRAY1000CCG 1000mm FERTRAY1200CCG 1200mm FERTRAY1400CCG 1400mm FERTRAY1600CCG 1600mm

### /coffee table

### Coffee Table

Rectangular loop leg.



HEIGHT

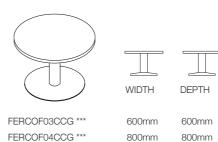
450mm

450mm

27

### Coffee Table.

Pedestal base leg

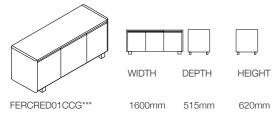




### /credenzas

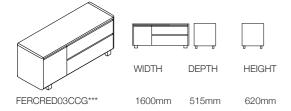
### 3 Door Credenza with Straight Legs

Double door and single door compartment with 1 double shelf and 1 single shelf



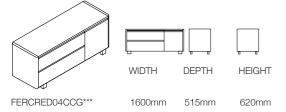
### 1 Door & 2 Drawer Credenza with Straight Legs

Double width drawers and single door compartment with 1 single shelf, filing rail for bottom drawer and counterbalance weights.



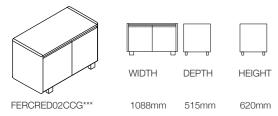
### 1 Door & 2 Drawer Credenza with Straight Legs

Double width drawers and single door compartment with 1 single shelf, filing rail for bottom drawer and counterbalance weights.



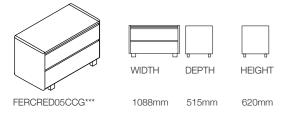
### 2 Door Credenza with Straight Legs

Double door compartment with 1 double shelf.



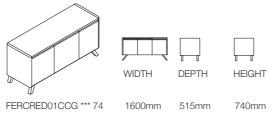
### 2 Drawer Credenza with Straight Legs

Double width drawer with filing rail for bottom drawer and counterbalance weight.



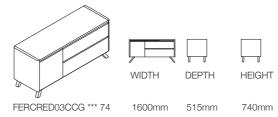
### 3 Door Credenza with Angled Legs

Double door and single door compartment with 1 double shelf and 1 single shelf.



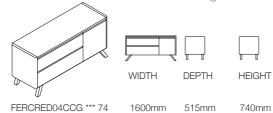
### 1 Door & 2 Drawer Credenza with Angled Legs

Double width drawers and single door compartment with 1 single shelf, filing rail for bottom drawer and counterbalance weights.



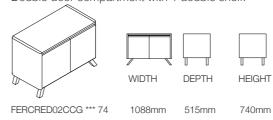
### 1 Door & 2 Drawer Credenza with Angled Legs

Double width drawers and single door compartment with 1 single shelf, filing rail for bottom drawer and counterbalance weights.



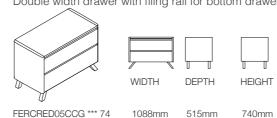
### 2 Door Credenza with Angled Legs

Double door compartment with 1 double shelf.



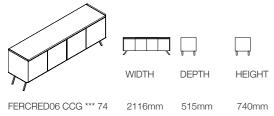
### 2 Drawer Credenza with Angled Legs

Double width drawer with filing rail for bottom drawer and counterbalance weight.



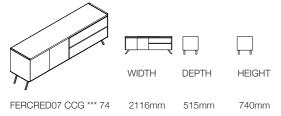
### 4 Door Credenza with Angled Legs

2x Double door with 2x double shelves.



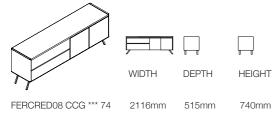
### 2 Door & 2 Drawer Credenza with Angled Legs

2x Double door with 2x double drawers with filing rail for bottom drawer and counterbalance weights.



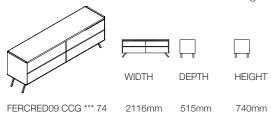
### 2 Door & 2 Drawer Credenza with Angled Legs

2x Double door with 2x double drawers with filing rail for bottom drawer and counterbalance weights.



### 4 Drawer Credenza with Angled Legs

2x Double door with 2x double drawers with filing rail for bottom drawer and counterbalance weights.



# specifying products

The Ferro range is constructed from steel and are finished in a clear coat varnish (code CCG). A variety of MFC and high pressure laminate finishes are available alongside our premium high pressure laminate finishes shown throughout the specification guide. Where a '\*\*\* appears in the product code, one of the appropriate finish codes must be used.

### 25MM MFC BAND 1

White (WHM), White with Oak Edge (WHO), White with Black edge (WBH), Oak (MOK), Grey (MOG), Walnut (MOW), Dust Grey (DGM)

#### 25MM MFC BAND 2

Cashmere Grey (MSC), Antique Rose (MAR), Denim Blue (MDB), Reed Green (MRG), Sevilla Ash (MSA), Natural Nebraska Oak (MNO), Natural Hamilton Oak (MHO), Truffle Brown Denver Oak (MDO), Natural Carini Walnut (MCW), Light Grey Chicago Concrete (MCC).

### **50MM LAMINATE BAND 1**

White (L02), Pale Grey (M06), Dust Grey (L23).

### 50MM LAMINATE BAND 2

Cashmere Grey (L19), Antique Rose (L20), Denim Blue (L22), Reed Green (L21), Sevilla Ash (L14), Natural Nebraska Oak (L11), Natural Hamilton Oak (L15), Truffle Brown Denver Oak (L16), Natural Carini Walnut (L17), Light Grey Chicago Concrete (L18).

### contacts

If you have any questions about the Ferro range please contact Flexiform on 01274 706206.



YORKSHIRE

Flexiform 1392 Leeds Road Bradford West Yorkshire BD3 7AE

t: 01274 706206

LONDON HQ

Flexiform 1st Floor 45 Gee Street London EC<sub>1</sub>V<sub>3</sub>RS

t: 02033 010436

SCOTLAND

Flexiform 2B Young Square Brucefield Industry Park Bellsquarry, Livingston EH54 9BX

t: 01506 416410

